NON-STATE	
TRANSPORT	
APPLICATION -	
FOR PARENTS	

Terms and Conditions for Free Non-State School Transport

- 1. Application through e-ID.
- 2. Each application submitted shall generate a unique voucher which will be appointed to one service provider and is not transferable during the current scholastic year. Should the students require to change address during a scholastic year and service provider cannot accommodate the new request, an email is to be sent to School Transport Unit on the contact details provided at the end of the document.
- 3. The voucher is valid for one scholastic year only.

How to Apply

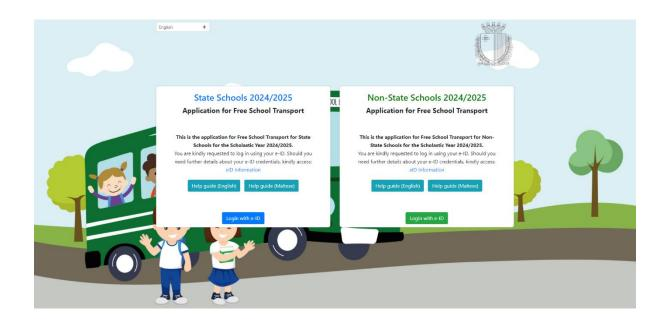
Click on the link below

https://malta-transport.schoolbusnet.net/#/

Or alternatively, and for further information one can visit our website <u>education.gov.mt</u> and navigate to :

- Services
- School Transport
- Independent/Church Schools Transport Services
- Application Process

Once you click the link the below page will be visible



Now you need to click on the green button **Login with e-ID** and get to the below screen where you need to input the e-ID credentials to access the application form:

Sign In	EN
Sign in with your e-ID	Account*
ID Number (view sample)	
Enter your ID Card number	
Password	
Enter your password	
Sign In	
Sign-in and change m	y password
"If you don't have an e-ID account, during office hours on 2590 4300 .	kindly contact us

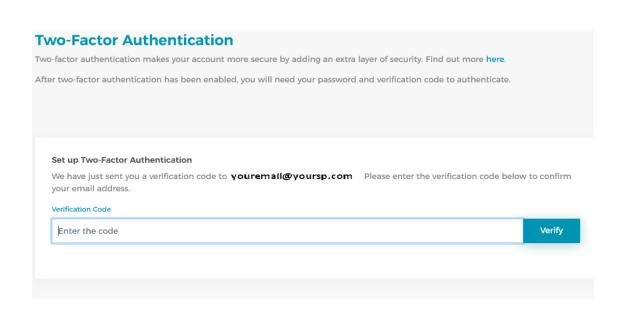
Once logged in, you need to activate two-factor authentication, by pressing on the grey button: "Activate Two-Factor Authentication".

Welcome, Last logged on 25/11/2021 at 15:03 Two-Factor Authentication Two-factor authentication makes your account more secure by adding an extra layer of security. Find out more here. To provide further security to your account. two-factor authentication must be enabled and used every time you login with your e-ID. Click on the 'Activate Two- Factor Authentication' button and follow	Logged In	EN MT
Two-Factor Authentication Two-factor authentication makes your account more secure by adding an extra layer of security. Find out more here. To provide further security to your account, two-factor authentication must be enabled and used every time you login with your e-ID. Click on the 'Activate Two-	Welcome,	
Two-Factor Authentication Two-factor authentication makes your account more secure by adding an extra layer of security. Find out more here. To provide further security to your account, two-factor authentication must be enabled and used every time you login with your e-ID. Click on the 'Activate Two-		
Two-factor authentication makes your account more secure by adding an extra layer of security. Find out more here. To provide further security to your account, two-factor authentication must be enabled and used every time you login with your e-ID. Click on the 'Activate Two-	ast logged on 25/11/2021 at 1	5:03
account more secure by adding an extra layer of security. Find out more here. To provide further security to your account, two-factor authentication must be enabled and used every time you login with your e-ID. Click on the 'Activate Two-	Two-Factor Authentication	
two-factor authentication must be enabled and used every time you login with your e-ID. Click on the 'Activate Two-	account more secure by add	ing an extra
enabled and used every time you login with your e-ID. Click on the 'Activate Two-		•
	enabled and used every time	e you login
the instructions.	Factor Authentication' butto	
	Activate Two-Factor Aut	hentication
Activate Two-Factor Authentication		
Activate Two-Factor Authentication		

In order to continue, you shall verify the email address by pressing on the button: "Send code". You will then receive a verification code on your email address.

Manage Privacy & Security	EN MT
MY INFO MY INFO PRIVACY & SECURITY	Privacy & Security Descent More Teach Authentication Defector Authentication <thdefector authentication<="" th=""> <thdefector< th=""></thdefector<></thdefector>
(?) HELP	Two-Factor Code In order to proceed we need to verify your email address. You will receive a verification code on your email address which is currently set to: email@email.com Ge to contact settings to change your email.
	Copyright Disclaimer Accessibility Statement Contact Us

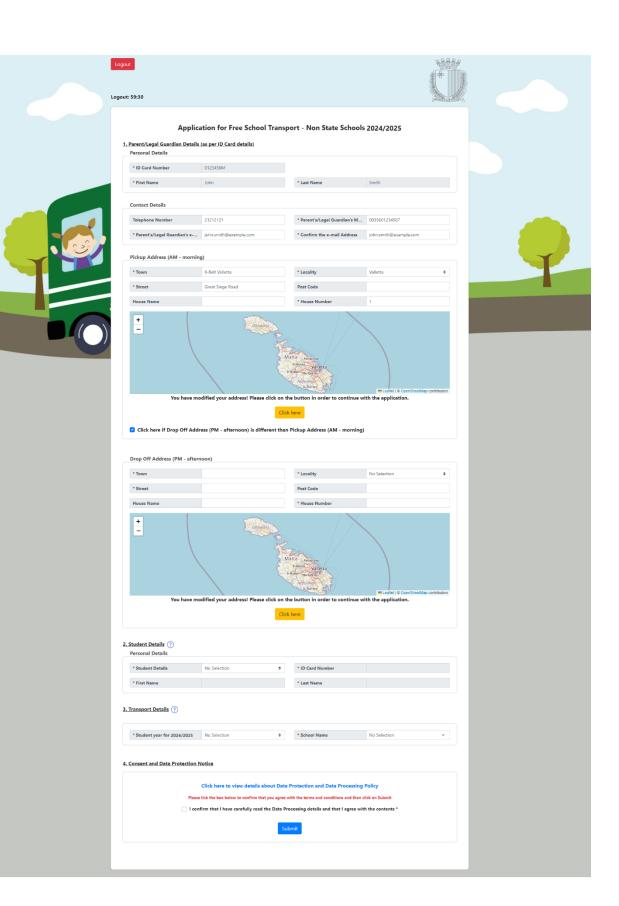
Once the verification code will be sent to your email address, you need to write such code in the textbox shown in the screenshot below. Then press on the button "Verify".



Now you are in the application form. The only details that are pre-filled are those in Section *1. Parent/Legal Guardian Details*. These details are pre-filled through Identita Malta information thanks to e-ID. You can edit **Contact Details** and **Address** but cannot edit your Personal Details. Note that fields marked with an (*) are mandatory and cannot be left empty.

Lo	logout agout: 59:53			100 H	
	Applic 1. Parent/Legal Guardian Details Personal Details		nsport - Non State Schools	2024/2025	
	* ID Card Number	0123456M			
	* First Name	John	* Last Name	Smith	
	Contact Details				
	Telephone Number	21212121	* Parent's/Legal Guardian's M	0035601234567	
	* Parent's/Legal Guardian's e	john.smith@example.com	* Confirm the e-mail Address	john.smith@example.com	
	Pickup Address (AM - mornin	g) and Drop Off Address (PM - af	ternoon)		
N	* Town	II-Belt Valletta	* Locality	Valletta 🗢	
	* Street	Great Siege Road	Post Code		
	House Name		* House Number	1	
			Click here		
	* Student Details	No Selection	* ID Card Number		
	* First Name		* Last Name		
	3. Transport Details (?)				
	* Student year for 2024/2025	No Selection	* School Name	No Selection *	
		Click here to view details about I	Data Protection and Data Processing gree with the terms and conditions and then c ta Processing details and that I agree wit Submit	lick on Submit	

• If you require to be dropped-off at a different address in the afternoon, you need to tick the checkbox under the map. Then the application will give you another section where to enter the PM drop-off address. This is optional.



• When you are ready from this section, you need to click on the yellow button **Click here** to validate the address/es and proceed. A pop-up is shown, and you need to click on **OK**.

* First Name	John	* Last Name	Smith		
Contact Details					
Telephone Number		* Parent's/Legal Guardian's M	0035601234567		
* Parent's/Legal Guardian's e	john.smith@example.com	* Confirm the e-mail Address	john.smith@example.com		
Pickup Address (AM - morning	g) and Drop Off Address (PM - afterno	on)			
* Town	II-Belt Valletta	* Locality	Valletta 🗢		
* Street	Great More than one address, p	lease select. ×			
House Name					
+	Great Siege Road, Il-Belt Valle Great Siege Road, Malta	etta, Malta			
	2.00	Cancel Ita entrus Dota Vallerta an un o gran Not strater Dota Vallerta	Leafet © OpenStreaMap contributors	2	T
You have mo	dified your address! Please click on the	e button in order to continue wi			
	Click	here			
Click here if Drop Off Addr	ess (PM - afternoon) is different than P	Pickup Address (AM - morning)			

 Now you need to choose the student's name from the dropdown menu in Student Details. When name is chosen, the ID Card Number, First Name and Last Name are filled in automatically as per below. Note that if the student's name does not appear in the dropdown menu, you are able to enter the student's ID Card Number, First Name and Last Name manually to proceed – you will also need to tick a checkbox to declare that this information is accurate.

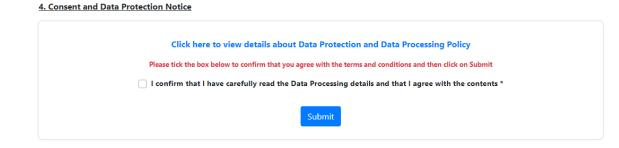
2. Student Details (?)

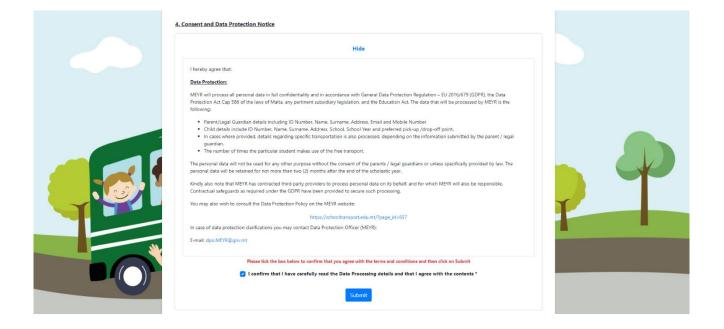
Personal Details				
* Student Details	Anna Smith	÷	* ID Card Number	01234567L
* First Name	Anna		* Last Name	Smith

• Next, you need to fill in Section **3. Transport Details** in this order: Student School Year for 2024/2025 and the School Name.

<u>3.</u>	<u>Transport Details</u> (?)				
	* Student year for 2023/2024	Year 5	\$ * School Name	St Albert Kindergarten	~

• In Section **4. Consent and Data Protection Notice** you need to tick the box where you confirm that you have read the Data Processing details.

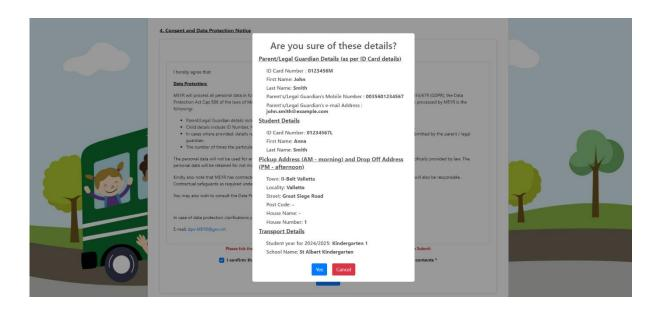




• When submitting the application, if any mandatory fields were left blank, the form will take you back to the part with incomplete fields and highlight it with a red note like the below example (where mobile number field was left empty):

0
al Guardian's Mobile Number field is required.
john.smith@example.com

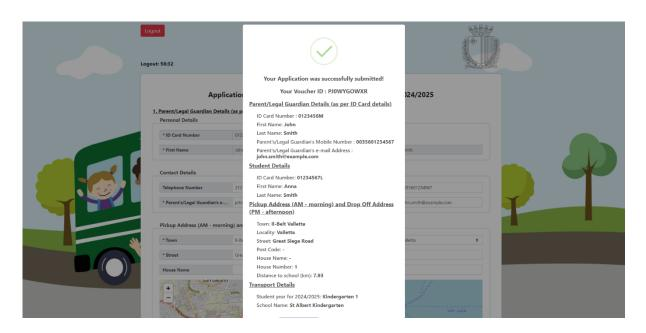
Finally, when form is properly filled in and submitted the below screen pops up:

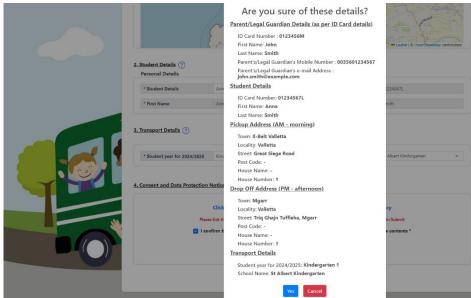


If you want to change something you should click on **CANCEL** and go back to the application. If you are satisfied with the details, you should click on **YES** and application is submitted.

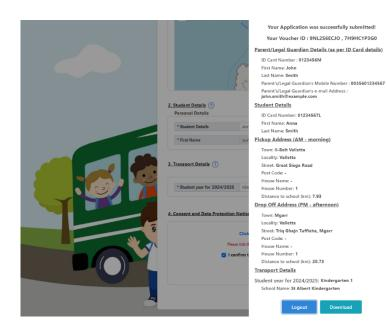
Once the application is submitted, you will be notified that it was successfully submitted, and you will also get a Voucher ID. It is important to take note of this Voucher ID for future reference. You may wish to print this voucher and hand it over to your service provider. Otherwise, it will be sent to you at the email address that you provided.

An example of how the voucher looks, can be seen below:













GOVERNMENT OF MALTA MINISTRY FOR EDUCATION, SPORT, YOUTH, RESEARCH AND INNOVATION



7H9HC1P3G0

Scholastic Ye	ear: 2023-2024 Applied For: Non-State
Your Application's U	Inique VOUCHER ID: 7H9HC1P3G0 (give this to your Service Provider)
	This Voucher is applicable for PM (Afternoon)
Parent/Legal Guard	ian Details
ID Card:	123456M
First Name:	John
Last Name:	Smith
Telephone:	21212121
Mobile:	0035601234567
Email:	john.smith@example.com
Address Details	
Town:	Mgarr
Locality:	Valletta
Street:	Triq Ghajn Tuffleha, Mgarr
Post Code:	
House Name:	
House Number:	1
	[35.9274809, 14.358095]
Distance to School (km):	20.73
Student Details	
ID Card:	1234567L
First Name:	Anna
Last Name:	Smith
Transport Details	
Student Year:	Kindergarten 1
School:	St Albert Kindergarten

School Transport Unit Contact Details

- Address: School Transport Unit Ministry for Education, Sport, Youth, Research, and Innovation Great Siege Road, Floriana.
- Telephone Number: 2598 1888
- Email address: nonstateschooltransport.meyr@gov.mt